Delhi public school, Dhanbad Hindi assignment of June-July

Class: Five

- 1- नीचे दिए गए प्रश्नों के उत्तर दें।
- क) सिपाहियों को देखकर शिश्पाल क्यों डर गए?
- ख) रंजन ने स्वप्न में क्या देखाँ?
- ग)ग्लीवर लिलिप्ट कैसे पहुंचा?
- घ) सम्राट ने न्याय मंत्री किसे बनाया?
- 2-शब्दार्थ लिखें। प्रशंसनीय ,उद्दंड, संकेत, सन्नाटा, अवसर, सौभाग्य।
- 3-किसने, किससे कहा?
- क) "क्या मुझे रात काटने के लिए स्थान मिल जाएगा।"
- ख)"कोई अपराधी दंड से न बचेगा।"
- ग) "आज तो मेरा गणित का यूनिट टेस्ट है।"
- 4-निम्नलिखित शब्दों से भाववाचक संज्ञा बनाइए। दयालु ,सच ,आप ,बालक, स्त्री, मित्र।
- 5- विलोम शब्द लिखें। आदान ,संतोष, अपना, बंधन ,प्रेम।
- 6- "एक नया इतिहास रचाएंगे" कविता याद करके शुद्ध शुद्ध लिखें।
- 7- "मेले का दृश्य" अनुच्छेद याद करें।
- 8- सुलेख पुस्तक में 10 पेज सुलेख लिखें।

DELHI PUBLIC SCHOOL

MATHS MONTHLY ASSIGNMENT (JUNE 2025-26)

- 1. The average of 4 numbers is 20. Three of the numbers are 18, 22, and 19. What is the fourth number?
- 2. The temperatures over five days were 28°C, 30°C, 27°C, 29°C, and 26°C. What was the average temperature?
- 3. A shopkeeper sold ₹2000 worth of goods on Monday, ₹1800 on Tuesday, ₹2200 on Wednesday, ₹2500 on Thursday, and ₹2000 on Friday. What was the average daily sale?
- 4. Find the average of 5, 10, 15, 20, and 25.
- 5. The average of 4 numbers is 16. If three of them are 14, 18, and 15, what is the fourth number?
- 6. Find the quotient correct to two decimal places:
- a) $9.829 \div 29$
- b) 31.83 ÷ 16
- 7. Express the fractions as a decimal correct to three decimal places:
- a) $\frac{5}{8}$
- b) $\frac{11}{8}$
- 8. Round **9.875** to the nearest whole number. (nearest ones)
- 9. Round **2.349** to the nearest hundredth.

DELHI PUBLIC SCHOOL, DHANBAD JUNE MONTHLY ASSIGNMENT

SUB: SCIENCE

- I. Write short note on :-
 - 1. Monotremes
 - 2. Structure of a bird
 - 3. Warm blooded Animals
 - 4. Invertebrates
- II. Differentiate between the following:-
 - 1. Bony Fish and Cartilaginous Fish
 - 2. Placental Mammals and Marsupial Mammals
 - 3. Reptiles and Amphibians
- III. Write names of any two:-
 - 1. Poisonous Lizards-
 - 2. Cold blooded animals-
 - 3. Rodents -
 - 4. Flightless Birds -
 - 5. Mammals that live in Mammals-
 - 6. Poisonous Fishes -
 - 7. Herbivorous Fishes -

Delhi Public School, Dhanbad

English Monthly Assignment- July Std – V

A. Read the following passage and then answer the questions that follow:-

Saved by a Dolphin

Once there was a boy called Rahul who lived near the sea with his pet monkey Montu. One day Rahul called Montu, "Where are you, Montu?" Montu replied "I am with my monkey friends."

Rahul told Montu that he was going on a trip in a boat and asked if he wanted to come along. The two of them set out in a boat. The weather was pleasant and they were enjoying themselves when suddenly there came a strong breeze and the boat began to shake and shudder. Montu got frightened and started crying out loudly, "I want to go home!"Rahul tried to comfort him and asked him to hold on to the boat tightly.

The storm worsened and the little boat was being tossed around by the giant waves. The two friends held on for dear life and started yelling for help. Another huge wave came and toppled the boat, throwing Rahul and Montu into the churning sea. Just then a dolphin appeared. "Please don't be scared. Climb onto my back and I shall take you to the shore," the dolphin said. Rahul found the dolphin very slippery. Somehow he managed to hold on to it .The dolphin swam across the sea and took them to the shore .The dolphin kept her promise.

1.	Comp	plete the following sentences:-
	a.	Rahul told Montu that he was going on a
	b.	The weather was pleasant
		
	C.	The storm worsened and the little boat
	d.	Another huge wave came
2.	Write	whether the following statements are True or False:-
	a.	Rahul lived near a mountain
	b.	Montu said that he was playing in the garden
	C.	A Whale appeared in the churning sea
	d.	The whale did not keep his promise
3.	Choo	se the correct option:-
	a.	Who was Montu?

1. A ship 2. A canoe 3. A boat

1. A dolphin 2. A monkey 3. A boy b. What did Rahul and Montu take a trip in?

4. Make a Word-Tree with the following word:-

Be	,		,	,
----	---	--	---	---

- 5. Rewrite the following sentences with the missing apostrophe:
 - a. The two boys shoes are identical. -----
 - b. My cat, Oscars claws are very sharp.
 - c. I love the colour of my fathers car.
 - d. Shimlas rains are causing a lot of landslides.

COMPETENCY BASED QUESTIONS:-

- 1. Circle the odd one out:-
 - A. Maximum, minimum
 - B. Big, small
 - C. Admit, deny
 - D. Scared, afraid
- 2. Circle the odd one out:-
 - A. Prettier, Prettiest
 - B. Bigger, Biggest
 - C. Favourable, Most favourable
 - D. More Wonderful, Most Wonderful

Class 5

July Monthly Assignment

Social Studies

Q1.Give short answer:
a.Name the type of climate India has .
b. Name the climate zone responsible for rice cultivation.
c. Name the factors affecting climate.
d.Name two continents lying in Tropical wet climate zone
e. Name the major climatic zones found on Earth.
Q2 Give reason :
a.The higher we go the cooler it becomes
b. Mediterranean region is called the "Cradle of many Civilizations".
c.Ground of Tundra region is referred to as Permafrost
d.People in Chennai seldom buy woollen clothes
Q3 Define
a. Humidity b.climate c. weather

Q4.Draw a diagram to show:

a. Biosphere. b. Layers of Atmosphere c.Composition of Air





Delhi Public School,Dhanbad Monthly Assignment (June) Sub: AI STD V



Q1. Fill in the blanks						
button is used to delete rows and columns.						
b.A table has	columns and	rows.				
	nd a column meet is known					
	option is used to add a row		tion.			
e	option is used to add a bla	nk row below.				
	ps to merge the cells					
-	ne you want to merg	ge.				
Step 2:Go to the						
	option.					
	ps to split the cells					
	you want to split.					
Step 2:Go to the						
	option		1 1			
	Cells will appear.		s and columns you want.			
step 5: Click OK.	step 5:Click OK.The selected cells will beaccordingly.					
4. Draw the icons for	r the following					
		f Dorino Hondlo				
a.Table		f.Resize Handle				
		7				
b. Insert	Below	g.Moving Handle				
c.Merging	g	h.Delete Table				
d.Splittir	ng	i.Insert Right				
e. Insert A	Above	j.Insert Left				
<u> </u>						

I	N	S	Е	R	Т	Α	В	0	V	Е	J
Т	A	В	ш.	Е	G	L	A	Υ	0	כ	H
Q	R	D	M	Е	R	G	_	N	G	Т	H
Т	U	٧	В	C	0	L	U	M	N	S	ш
S	P	L	T	Т	W	M	0	V	T	N	G
R	Т	Y	_	0	S	G	H	N	Z	M	P
D	E	L	E	Т	E	G	Н	K	J	L	K

Q5.Find 9 commands present in the Layout Tab:



Delhi Public School, Dhanbad

Monthly Assignment(June)

Subject: Computer

Std:V

Q1.Fill in the blanks:

a. The	of a page is the direction in which it is displayed or printed.
b. In	, the height of the page is longer than the
c. In Landscape	e, the of the page is longer than the height.
d.The default p	age orientation in Word 2016 is
e. We can chan	ge the size of a page of a Word document using option.
f	is the blank space around the text on a printed page.
g	is the top margin section of each page of a document.
h	is used to add or remove extra space from the left or right margin
of a page.	

Q2. Write the tabs and groups in which the following commands are available.

Commands	Tabs	Groups
Orientation		Page Setup
Page Size		
Header & Footer	Insert	
Paragraph Indentation	Layout	
Page Border		Page Background
Format Painter	Home	
Super script& subscript		Font
Find		

Q3. See the picture given below and answer the following questions:



- a. What is the above picture depicting?
- b. How many columns can be seen?
- c. How can we convert our text into columns? Write the steps in short.
- d. How many options are there to set the number of columns?
- e.Write the short cut keys to move the cursor from one column to another.
- 4. See the pictures given below and identify the commands that can be used:

(a)




b.

$$a^3 + b^3 = (a + b) (a^2 - ab + b^2)$$



c. Write the key combinations for the above commands.

5.Identify the icons:

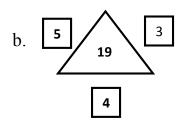



- 1.
- 2.
- 3.
- 4.
- **5.**
- **6.**
- 7.
- 8.

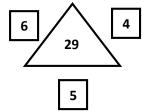
Q6. Coding Time:

a. Which is the next term in this series?

4,6,10,16,24,34,__







- (i) 25 (ii) 37
- (iii) 41
- (iv) 47





: Portrait ::

